Q. 4.4. 1


a to

EXPLORING YOUR WORLD



atan the





THE TOUGHEST WORK IN THE BEST POSSIBLE CONDITIONS

The new **TERRAIN** Diesel has been conceived to work in any terrain and under any circumstances, letting you work to the best of your ability at all times.

New equipment and customisation options allow you to adapt this versatile UTV to the way you work.

Choose 4WD or 2WD traction to get the best performance and productivity from your day-to-day work.

TERRAIN[®] NEW PACKAGES, MORE POSSIBILITIES



CAB



THERE'S A TERRAIN THAT'S JUST RIGHT FOR YOU

Depending on the type of work you do and your requirements, there's a TERRAIN that's just right for you. Discover the different models and all the features and accessories that will allow you to configure a vehicle that meets your everyday requirements and more.





TRACTION FOR EVERY OCCASIONR

Overcome all obstacles with the 4x4 all-terrain power of the DX4 model. But if your work doesn't call for four-wheel drive, you can always choose the 4x2 DX2 model.



OPTIONAL TYPE APPROVALT

EU T1b and T1a tractor type approvals are available (maximum speeds 60 and 40 km/h respectively).

LOTS OF SPACE AND STORAGE ROOM

The TERRAIN is a heavy-duty vehicle, designed to transport people and materials in comfort. Its large and surprisingly spacious cab not only keeps you safe thanks to its **anti-roll bar**, but also provides panoramic, obstacle-free visibility.

Despite its large size and sturdiness, the rear **cargo box** - which is made of steel and can handle up to 450 kg - is surprisingly agile and easily tilted. In addition, installing an **electro-hydraulic** kit will make it really easy to unload it.



3414 MM





ALL YOUR TOOLS, ALWAYS AT HAND

Keep your tools and documents close at hand and under lock and key with these **3 convenient compartments**, located under the seats. And it you want to have as much storage capacity as possible, you can also install a simple luggage compartment under the front bonnet. The TERRAIN also includes a new feature: two **cup holders** on the dashboard to keep your drinks conveniently at hand.

Check out the characteristics and components of the two models. The shown vehicle is fitted with optional accessories.



TOUGHNESS, DURABILITY AND AGILITY

The new TERRAIN stands out for its driver-focused design and features specifically developed to make life easier for you.

The raised and lateral position of the engine and CVT air intakes prevents dust and dirt from getting in, as well as any damage to components that might get wet in tricky situations involving fording, puddles or flooded areas.

Other highlights include the positioning of the button panel so you don't have to take your eyes of what's important, adjustable seats and a multi-function LCD display that lets you see all the information at a glance.







INDEPENDENT SUSPENSION

Precise handling and extra firmness for your driving. Balance and stability are assured thanks to the independent suspension without an anti-roll bar.



IMPROVED TURNING RADIUS

More agile driving. The new TERRAIN reduces the turning angle and is much more agile. Now you can turn more in less space.

Check out the characteristics and components of the two models. The shown vehicle is fitted with optional accessories.



EVEN SIMPLER MAINTENANCE

Lift the front bonnet to quickly access and check the brake, coolant and windscreen wiper fluids. Streamline maintenance tasks and focus on what really matters.





ACCESSIBILITY TO ALL THE MECHANICAL COMPONENTS

Just raise the cargo box to access the engine assembly, the oil and air filters and the CVT belt. Quick and convenient access for any maintenance.

THE BEST DIÉSEL PERFORMANCE



A working vehicle must have an engine that's up to the job, and the TERRAIN's response is assured thanks to its **YANMAR diesel** engine.

High efficiency and low emissions with a 993 cc, 4-stroke, three-cylinder layout delivering a power output of 3600 rpm.

Robustness and strength to work efficiently and consistently on any kind of terrain.





A FULL CAB For Demanding Work

A spacious and comfortable cab is essential for all those long working days. The TERRAIN excels in this respect by offering the best performance on the market.

The **CAB** package provides a fully enclosed cab with rigid doors and a window that can be opened partially. The interior rear-view mirror, courtesy light, ADVANCED roof and air conditioning round off this superior comfort model.

In addition, the fact that it is so easy to get in and out of the vehicle and the absence of any obstacles between the seats, not to mention the generous opening angle of the doors, make your movements even easier.



CAB CLIMA





CAB COMFORT

The CAB CLIMA equipment is ideal for carrying out whatever task you're doing and for keeping you protected from the weather outside as you do it. Forget about rotten weather or heat and enjoy perfect temperature at any time of the year.

ACCESSORIES FOR YOUR TERRAIN

The new Original Accessories offer all sorts of possibilities to multiply the options of your TERRAIN. New solutions that adapt to your work style and impress with their design and functionality. Make the most of all the options with the newly designed load box and the possibility of installing specific applications that will help you carry out your work. Discover all the accessories at **corvus-utv.com**.

MORE POSSIBILITIES THAT ADAPT TO YOU



5.



Check out the characteristics and components of the two models. The shown vehicle is fitted with optional accessories.

4.















1. Half doors

- 2. ECO front bumper
 3. Rear screen protection
- 4. Front hitch receiver
- 5. Rear receiver
- 6. ADVANCED roof
- 7. Cargo box side extensions 8. OTR 350 MAG tires

- 9. Rotary emergency light 10. Electro-hydraulic lift 11. Under-seat compartments
- 12. Cargo bed cover
 13. Windscreen wiper with water jet

heck out the characteristics and components of the two models. he shown vehicle is fitted with optional accessories.

PREPARED FOR THE DEMANDS FROM ANY TERRAIN

STANDARD PACKAGES



Seat belt - 2 pax.

OD Front receiver

► Rear trailer ball

Dashboard cup holder

BASIC

- tws 4x4/4x2 system*
- Rear differential lock
- Cargo box
- Underbody protection
- BASIC roof
- Adjustable seats

BASIC EPS

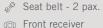
 \bigcirc EPS power steering



PRO EPS

- awa 4x4/4x2 system* E Rear differential lock
- Cargo box
- Underbody protection
- eder BASIC roof






- ► Rear trailer ball

- Adjustable seats
- S Front windscreen wipers 📥 Interior rear-view mirror

Rear windscreen



- \bigcirc EPS power steering
- = Under-seat compartments
- Rear windscreen *111* Heating

Adjustable seats

Front windscreen

-A- Courtesy light

Seat belt - 2 pax.

TERRAIN

 $DX4 \cdot DX2$

- Front receiver
- ► Rear trailer ball
- Adjustable shock absorber
- Dashboard cup holder
- \bigcirc EPS power steering
- \mathbf{r} Under-seat compartments
- ▲ Interior rear-view mirror S Front windscreen wipers
 - Doors
 - Front storage compartment

CAB CLIMA

HVAC system

* Available in DX4 model

CORVUS INNOVA, Limited Company (CORVUS). CORVUS OFF ROAD VEHICLES® is part of a registered trademark owned by CORVUS. We reserve all commercial rights and/or the right to exploit the brand. As CORVUS is constantly seeking new ways to improve the specifications, design and quality of its utility vehicles, ongoing modifications may take place. That is why the information in this catalogue may have changed since the time of printing. CORVUS reserves the right to modify models, colours, and/or technical specifications without notice and without incurring any obligation. Drivers of CORVUS vehicles must comply with all requirements demanded by current legislation in relation to driving licenses and security measures required for the organ use of such vehicles. Never perform acrobatics and avoid excessive speeds and abrupt turns. Never drive under the influence of alcohol or drugs.

Check out the characteristics and components of the two models. The shown vehicle is fitted with optional accessories.

Adjustable shock absorber

- Front windscreen

TECHNICAL SPECIFICATIONS

DIMENSIONS/CAPACITIES

L x W x H	3414 x 1656 x 1973
Dry weight	764 kg
TEC towing displacement	907 kg
Hopper loading capacity	450 kg
Storage capacity*	Front storage compartment: 45 L / 25 kg Inner drawers: 67 L / 30 kg
Max. total load capacity	720 kg
Fuel capacity	40 L

1000D ENGINE

Туре	Yanmar 3TNM74F-SACVS. Diesel
Characteristics	OHV 6-valve, 3-cylinder, 4-stroke
Cooling	Liquid
Power	24 cv / 18Kw / 3600 rpm
Engine torque	52.1 Nm / 2400 rpm
Maximum speed	EU: T1a 40 km/h. T1b: 60 km/h
Gearbox	CVT automatic
Transmission*	2WD/4WD traction with rear diff. Lock
Steering *	EPS electric power steering

CHARACTERISTICS

Multifunction indicator *	Rev counter, speedometer, clock, total kilometres, engine temperature, fuel level, 4WD/2WD connection, differential lock connection, handbrake connection, oil
Lighting	pressure and level, brake fluid level. 60W high luminosity halogen headlights.
Cab*	Doors, insulated roof, insulated front air intake, courtesy light, dashboard with cup holders.
Rear-view mirrors*	Interior and sides
Windscreen*	Approved front laminate with windscreen wiper system. Rear windscreen
Heating*	Heating and HVAC system
Protection	Underbody protector
Coupling	Front coupling adaptor and 2" rear ball
CE specifications	Turn signals and brake lights, horn, 2-point CE seat belts and lockable fuel tank cap. Vehicle 100% EU.

SUSPENSION

Front swingarm	Independent double wishbone. 287 mm trave
Rear swingarm	Independent double wishbone. 287 mm trave
Shock absorption	Gas with adjustable height adjustment

BRAKES

Front	256 mm discs
	Double piston brake callipers
Rear	220 mm discs
	Single piston brake callipers
Hand brake	On rear wheels
	Independent callipers

TYRES (CE) / RIMS

Front	26x9. R14.
Rear	26x11. R14.

No. PASSENGERS COLOURS 2 px. Orange. APPROVAL Green.

* Characteristics may vary depending on packages.











CORVUS SPARE PARTS & ACCESSORIES



CONTINUOUS COMMITMENT

The CORVUS AFTER-SALES service works hard to ensure that our customers receive a fast and meticulous service and a delivery response time of 24 hours. CORVUS works with top class European suppliers. As a result, in addition to supporting European industry, we also obtain shorter delivery times and greater agility in the production of components.

Using CORVUS ORIGINAL SPARE PARTS AND ACCESSORIES guarantees the performance, safety and longevity of your vehicle. Therefore, all the spare parts we offer are manufactured under the same quality premises as parts installed in new vehicles.

If you would like to receive more information about our original products, please contact your nearest distributor, or visit our website: **corvus-utv.com**



